## Human Fc gamma RIIA/CD32a (H167) Protein

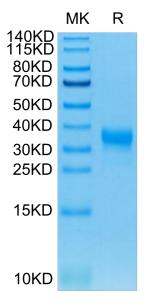
Cat. No. CDA-HM432



| Description             |  |
|-------------------------|--|
| Source                  | Recombinant Human Fc gamma RIIA/CD32a (H167) Protein is expressed from HEK293 with His tag and Avi tag at the C-Terminus.  |
|                         | It contains Ala36-Ile218(H167).  |
| Accession               | P12318-1   |
| Molecular<br>Weight     | The protein has a predicted MW of 23.2 kDa. Due to glycosylation, the protein migrates to 30-40 kDa based on Bis-Tris PAGE result.   |
| Endotoxin               | Less than 1EU per μg by the LAL method.  |
| Purity                  | > 95% as determined by Bis-Tris PAGE   |
|                         | > 95% as determined by HPLC  |
| Formulation and Storage |  |
| Formulation             | Lyophilized from 0.22µm filtered solution in PBS (pH 7.4). Normally 8% trehalose is added as protectant before lyophilization.   |
| Reconstitution          | Centrifuge the tube before opening. Reconstituting to a concentration more than 100 µg/ml is recommended. Dissolve the lyophilized protein in distilled water.   |
| Storage                 | -20 to -80°C for 12 months as supplied from date of receipt80°C for 3 months after reconstitution.Recommend to aliquot the protein into smaller quantities for optimal storage. Please minimize freeze-thaw cycles.  |
| Background              |  |
|                         | The Fc gamma Rs have been divided into three classes based on close relationships in their extracellular domains; these groups are designated Fc gamma RI (also known as CD64), Fc gamma RII (CD32), and Fc gamma RIII (CD16). Each group may be encoded by multiple genes and exist in different isoforms depending on species and cell type. |

### **Assay Data**

### **Bis-Tris PAGE**

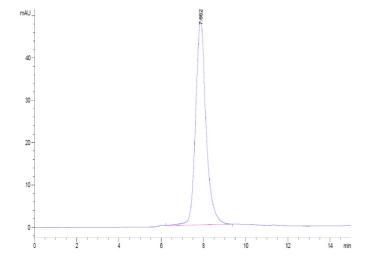


Human Fc gamma RIIA (H167) on Bis-Tris PAGE under reduced condition. The purity is greater than 95%.

**SEC-HPLC** 

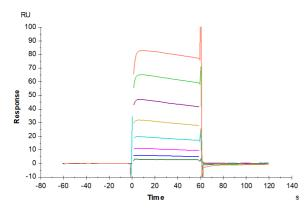
# KAGTUS

### **Assay Data**



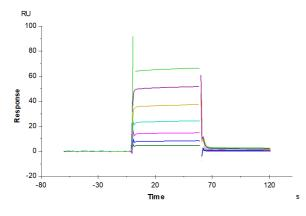
The purity of Human Fc gamma RIIA (H167) is greater than 95% as determined by SEC-HPLC.

### **SPR Data**



Human Fc gamma RIIA (H167) , His Tag captured on CM5 Chip via anti-his antibody can bind Rituximab with an affinity constant of 1.53  $\mu\text{M}$  as determined in SPR assay (Biacore T200) (QC Test).

### SPR Data



Rituximab captured on CM5 Chip via Protein A can bind Human Fc gamma RIIA (H167) , His Tag with an affinity constant of 0.73  $\mu$ M as determined in SPR assay (Biacore T200).